# Kinder

## **FIRES FOR LIFE**

2 0 2 3 / 2 4







MADE IN BRITAIN

# Kinder

### **FIRES FOR LIFE**

At Kinder, we know how important it is to create a stylish and relaxing living environment.

That's why we've developed this collection of premium gas fires to complement all tastes and lifestyles.

I believe our success stems from a combination of innovative design, investment in technology and the highest quality manufacturing standards. As a result all Kinder fires carry a 15 year guarantee<sup>+</sup> to reflect my belief in their quality and durability, and our experienced Kinder retailers are hand-picked to give you the very best advice and service.

This brochure has been designed to make the purchase of your new Kinder fire as simple as possible. I hope you will find it both informative and inspiring.

(I drait Rues



Kinder is crafted by BFM Europe, the fastest growing domestic fire producer in the country with an unequalled reputation for quality and service. Every Kinder branded gas fire is developed and manufactured in Britain at our purpose built, state-ofthe-art facility in Stoke-on-Trent.



Kinder fir Product t Kinder 15 Before yo

Conven Hearth In Nevada I Kalahari Camber Oasis HE

Hearth In Nevada P Kalahari Camber Oasis Plu Oasis

**Balance** 

Hearth In Dakota B Revolutio





Kalahari/E Camber



2

res for life	4
testing and certification	5
5 year guarantee	6
ou begin	7



## **high**efficiency

ntional Flue	8
nset - Glass Fronted	
ΗE	10
HE	12
HE	14
E	16
nset - Open Fronted	
Plus	18
Plus	20
Plus	22
15	24
	26
ed Flue	8
nset - Glass Fronted	
3F	28
on BF	30

## **standard**efficiency

ntional Flue	9
nset - Open Fronted	
	32
Black Magic	34
	36

**Finishing Touches** 

38

Trims, Frets, and Fascias

# Kinder

#### **FIRES FOR LIFE**

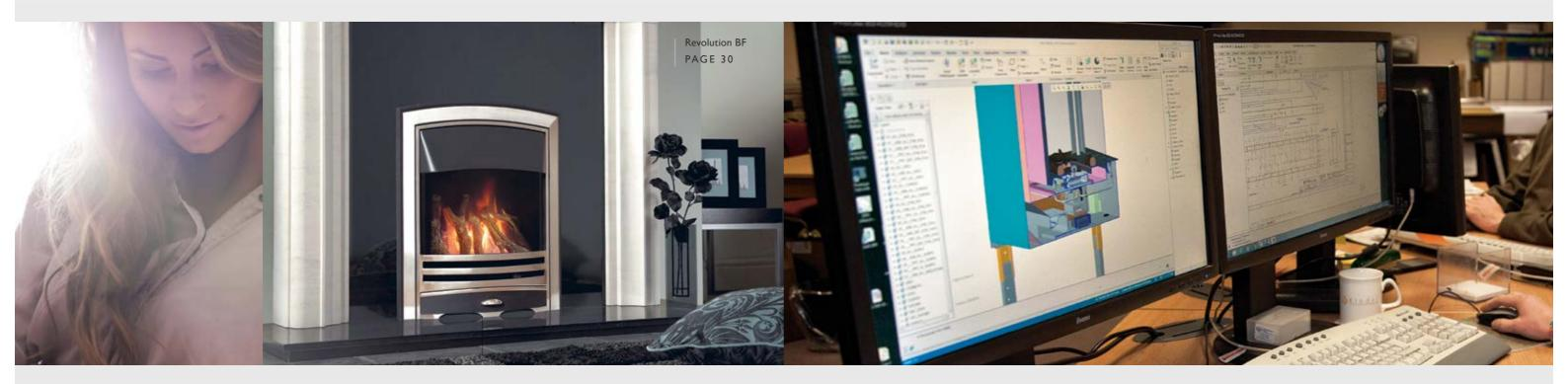
#### There is nothing like the immediate warmth and comfort of a Kinder Gas fire

Designed to suit your lifestyle with a combination of appealing looks, outstanding warmth and practical attention to detail. Kinder designs gas fires for all tastes, from traditional to contemporary, including models available for conventional flues or balanced flue possibilitys.



### **Product Testing & Certification**

All our gas fires are independently tested, approved and verified by the British Standards Institution (BSI) to meet the latest standards for performance, safety and efficiency.



All our fires feature a Flame Supervision Device (FSD) and all conventional flue models feature an Oxygen Depletion Sensor (ODS) for maximum safety. The ODS is a device which shuts off the gas supply to the main burner in the unlikely event of a fault. The FSD is a device which detects the presence of a flame, and in the absence of that flame, prevents uncontrolled release of gas to the burner.

Everything you need to know about gas fires, from alternative power supplies to flue types is on the following pages, so you can sit back and relax with Kinder from the start.

Kinder products are stocked by leading independent fire specialists located throughout the UK. These retailers are fully trained to make the choice and subsequent installation of your Kinder fire as seamless as possible.

Visit www.KinderGasFires.co.uk to find your nearest retailer.



This logo signifies that the product is fully compliant with the Eco design directive Commission Regulation (EU) 2015/1188.



KK €€ Tested & Approved Conforms to GB legislation All our fires are independently tested, approved and verified by the British Standards Institution (BSI). They are not owned by the government, industry or shareholders, which means that they can be totally objective with regards testing and certification. This gives their assessments more authority than those of an organization that has a vested interest in promoting its members. They have some of the most experienced and knowledgeable staff in the world and are

recognised internationally for their technical expertise, quality services and in-depth knowledge of gas and electrical product testing and certification

The wide-ranging capability of their testing facilities and the broad expertise and knowledge of their testing and certification staff ensures our products are rigorously tested with the utmost integrity.



#### Kinder 15 year guarantee

We understand that your gas fire is going to be the heart of your home. That's why we are passionate about ensuring our gas fires offer the ultimate in build quality and looks.



From the beginning, our Design Team sets the standard by creating new and innovative products, so you'll find exactly the fire you have in mind. Then there's our Development Team. They consistently deliver higher safety and efficiency ratings to give you total confidence.

Before we commence manufacture, all models are assessed and approved by leading independent organisations and each fire rigorously checked by our Quality Control Department prior to leaving our state-of-theart facility.

All in all, guaranteeing that when you settle down in front of a Kinder fire, you'll have the very best in gas fire technology behind it.

Every Kinder gas fire carries a 15 year Comprehensive Guarantee providing you with reassurance and peace of mind. This means that your fire is guaranteed for fifteen years against manufacturing and material defects, including parts and labour. The guarantee is subject to our 'Conditions of guarantee' including annual service and annual replacement of the oxy-pilot assembly.

We offer this guarantee, unlike other manufacturers, as a sign of our commitment to the highest standards of build quality, ensuring that life will revolve around your Kinder fire for many years to come. In-line with gas industry practice, we recommend that all gas appliances should be serviced annually by a Gas Safe Register engineer to ensure continued safe operation and optimum performance throughout the lifetime of the product. Gas Safe Register engineers are available directly through our Service Department.

## Before you begin

#### Radiant or Convector?

A radiant fire emanates heat from the combustion chamber only, which is why Kinder radiant fires incorporate a glowing back panel to maximise heat output. A convector fire has the added benefit of a heat exchanger attached to the back of the fire. This draws cool air in and sends it back out into the room as hot air, maximising heat output whilst keeping your fuel bills down.

#### Gas Supply

Your gas supply will either be Natural Gas or LPG, depending on the area in which you live.



#### Chimney or Flue

Your choice of fire will be dictated by the type of chimney or flue you have. If you're not sure, then take a look at your roof and cross-reference it with the simple guide on the right. It is also worth noting that a slimline fire will fit virtually any chimney or flue, whereas a full-depth fire often requires a traditional chimney or rebate on the fire surround. Please confirm your flue type by consulting your Kinder Stockist before purchase.



No Chimney or Flue

Some properties have no chimney or flue, in which case a balanced flue fire is required.



Gas is wonderfully controllable, but which type of control suits you best? The discretion of manual ignition, concealed behind the removable ash pan... the convenience of slide control... or the luxury and style of remote control?





#### Fire Back Panel

Kinder offers a range of fire back panels chosen to compliment each individual fire. In some cases you may be offered a choice of back panel, look out for the symbols on the right.



#### There is a Kinder fire for all tastes, from traditional to contemporary chic. However, before you make your final selection, please take time to consider the following:

Natural Gas The most common gas supply



LPG

Alternative for houses with no Natural Gas supply.

#### Brick Chimney

A conventional brick chimney is recognisable by a chimney stack with a terracotta pot or gas terminal



#### Pre-Fabricated Flue

This is an interlocking metal flue tube system identifiable by a metal flue and terminal on the roof and a metal flue box behind the fire.

#### Pre-Cast Flue

Built from concrete or clay blocks, pre-cast flues provide a rectangular section flue. They can be identified by a ridge vent or metal flue tube and terminal on the roof. All fires featuring this icon are suitable for pre-cast flues conforming to BS EN 1858.

#### **Balanced Flue**

These fires vent directly outside through a horizontal co-axial pipe (one pipe within a larger pipe). The outer pipe draws air in from the outside and the inner pipe expels combustion gases. An electricity supply is not required for these products.

#### Manual Control

Simple and discreet. The control system is located behind the fires fret or trim. Once the fire is lit rotate the control knob to adjust the flame height and heat output

#### Remote Control with Thermostat

The remote control handset can be used to light the fire as well as to adjust the flame height and heat output. In addition, the handset contains the extra benefit of a thermostatic control to regulate room temperature.



#### Slide Control

A convenient control system which is located on the top right-hand side of the fire. Push and hold the lever down to ignite and move it up and down to adjust the flame height and heat output.



#### Easy Flame Control (EFC)

Discreet, easy access buttons are used to ignite the fire and adjust heat and flame height.



Remote Control

The remote control handset is used to light the fire as well as to adjust the flame height and heat output

Plain Black



Brick Effect

## **high**efficiency

## Get up to 93.5% energy efficiency

from a Kinder High Efficiency gas fire

Kinder has always had a reputation as a manufacturer of some of the most efficient fires on the market. Now we are setting new industry standards with the Kinder HE high efficiency range: exceptional heat output combined with lower running costs compared to standard gas fires.

Kinder's R&D team has invested in developing the technology to meet the key objective of producing gas fires that save energy and as a result, help to keep costs down.

#### Inspired design. Advanced technology.

Our glass fronted high efficiency Conventional and Balanced Flue fires are available in a range of Wall Inset and Hearth Inset models as well as Fireplace Suites. In addition, we have a range of open fronted high efficiency Conventional Flue Hearth Inset fires offering more options and choices.



## **Conventional Flue fires**

#### **Glass Fronted Fires**

Our range of high efficiency conventional flue glass fronted fires have an energy efficiency of up to 86%. They have a glass panel across the front of the fire which radiates the heat generated from the fuel bed directly into the room. The glass panel concentrates the radiant heat so that more heat is forced into the room and less is lost through the chimney. Combined with convected heat which is produced by cool air drawn into the base of the fire through the heat exchanger and then emitted as warm air though the gap above the canopy, making these the most efficient conventional flue fires available.



#### Hearth Inset - Open Fronted



#### **Open Fronted Fires**

Our high efficiency conventional flue open fronted fires can reach an energy efficiency of up to 68.3%. These fires provide the look and feel of a real open fire providing both radiant and convected heat. Radiant heat is emitted from the fuel bed and the convected heat is generated by cool air drawn into the base of the fire which passes through a heat exchanger and is then emitted as warm air though the gap above the canopy.

## **Balanced Flue fires**

#### **Glass Fronted Fires**

Our range of high efficiency balanced flue fires have an energy efficiency of up to 93.5%. Designed for those who want all the benefits of a gas fire but don't have a built in chimney or flue in their home, a balanced flue fire comes with its own flue terminal which is vented directly through an outside wall. They are glass fronted, completely room sealed appliances and work by drawing and venting external air via a pair of co-axial tubes into the fire for combustion purposes.

Hearth Inset – Glass Fronted



## Nevada HE

This slimline high efficiency fire boasts an energy efficiency of up to 81.3% and will fit almost any chimney or flue including Pre-Cast (BS EN 1858).

With a choice of Coal or Pebble\* fuel bed the Nevada HE also features a large viewing window and an incredible 2.9kW heat output.

Create your own style with our trim and fret combinations or choose a fabulous one-piece fascia option. View the Kinder accessories range on pages 38 to 41.

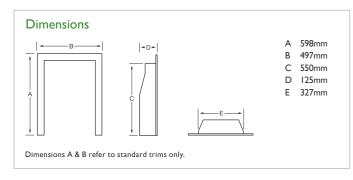
\*Optional Pebble fuel effect may be purchased separately for manual control only.

#### Specifications

Description: Slimline inset gas fire Type of Heat: Radiant & Convected

Useful energy efficiency		81.3%
Energy efficiency class		D
Fuel type		Natural gas
Direct heat output		2.9kW
Fuel effect	Control type	Model Number
Manual		KSHC00MN
Coal	Slide	KSHC00SN2

Safety: Flame Supervision Device & Oxygen Depletion Sensor Air vent required: Not normally







#### Pebble option\* Standard trim with Athena fret



Hearth Inset – Glass Fronted



## Kalahari HE

With an energy efficiency of 84.3%, the Kalahari HE has been designed to fit most flue types including pre-cast flues when installed with a 3" rebated fire surround.

As well as manual or slide control options you can also enjoy the luxury of a fully remote control system. This gas fire comes with a Coal fuel effect as standard. Should you prefer an alternative fuel effect to Coal, we also offer a Pebble fuel pack, available as an \*optional extra.

KHKC00RN3

Create your own style with a choice of trim and fret combination or a one-piece fascia option.

See the Kinder accessories range on pages 38 to 41.

#### Specifications

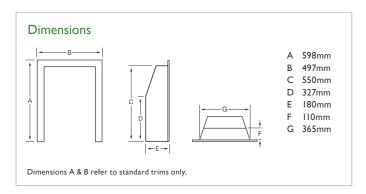
Description: Mid depth inset gas fire Type of Heat: Radiant & Convected

		Manual/Slide	Remote
Useful energy efficiency		84.3%	84.3%
Energy efficiency of	lass	D	С
Fuel type		Natural gas	Natural gas
Direct heat output		3.4kW	3.4kW
Fuel effect	Control type	Model Number	
	Manual	KHKC00MN2	n/a
Coal	Slide	KHKC00SN2	n/a

n/a

Safety: Flame Supervision Device & Oxygen Depletion Sensor Air vent required: Not normally

Remote







Chamfered trim with Athena fret



Hearth Inset – Glass Fronted



## Camber HE

The stylish aluminium satin silver fascia combined with the contrasting black interior panels make the Camber HE a welcome centre-piece in any modern living room.

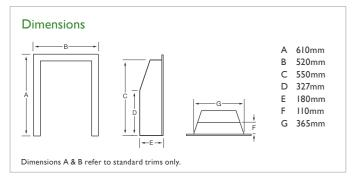
Boasting an energy efficiency of 84.3% the Camber HE is economical as well as eye-catching. It is also suitable for most conventional flue chimneys including pre-cast when installed with a 3" rebated fire surround. See our range of Satin Silver or Satin Champagne Camber one-piece fascia options. Page 40. \*Optional Pebble fuel effect may be purchased separately.

#### Specifications

Description: Mid depth inset gas fire Type of Heat: Radiant & Convected

Useful energy efficiency		84.3%	84.3%
Energy efficiency clas	s	D	С
Fuel type		Natural gas	Natural gas
Direct heat output		3.4kW	3.4kW
Fuel effect	Control type	Model Number	
Coal	Manual	KHKCW0MN2	n/a
Coar	Remote	n/a	KHKCW0RN3

Safety: Flame Supervision Device & Oxygen Depletion Sensor Air vent required: Not normally









Hearth Inset – Glass Fronted



## Oasis HE

Based on our most popular hearth inset gas fire, the Oasis HE is the first model to be introduced to the Kinder 'high efficiency' range.

The Oasis HE has an incredible energy efficiency of 86.3% and 4.0kW heat output, ensuring that this fire gives optimum heat combined with cost efficiency.

Create your own style with a choice of trim and fret combination or one-piece fascia option. View the Kinder accessories range on pages 38 to 41.

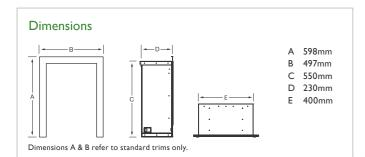
#### Specifications

Description: Full depth inset gas fire. Type of Heat: Radiant & Convected

Useful energy effici	ency	86.0%
Energy efficiency class		С
Fuel type		Natural gas
Direct heat output		3.9kW
Fuel effect	Control type	Model Number
	Manual	KHEC00MN
Coal	Slide	KHEC00SN
	Remote	KHEC00RN2

Useful energy efficiency		86.3%
Energy efficiency class		С
Fuel type		LPG
Direct heat output		4.0kW
Fuel effect	Control type	Model Number
Coal	Slide	KHEC00SP

Safety: Flame Supervision Device & Oxygen Depletion Sensor Air vent required: Not normally





\*Only available on slide control model.





Hearth Inset – Open Fronted



## Nevada Plus

The Nevada Plus is one of the most efficient open-fronted slimline gas fires available today and with a heat output of up to 4.0kW it is also one of the warmest products suitable for a pre-cast flue.

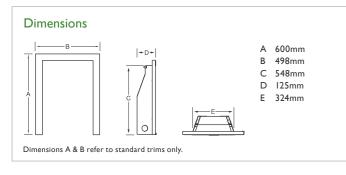
The Nevada Plus is available in a choice of manual, slide or remote control systems. This extremely versatile fire can be styled with a wide range of Kinder trims, frets or fascias making it easy to create a look to suit your existing décor. See pages 38 to 41 for more information about Kinder accessories. \*Optional Pebble fuel effect may be purchased separately.

#### Specifications

Description: Slimline inset gas fire Type of Heat: Radiant & Convected

	Manual	Slide	Remote
Useful energy efficiency		66.8%	
Energy efficiency class		F	
Fuel type		Natural gas	
Direct heat output	4.0kW	4.0kW 3.8kW	
Fuel effect		Model Number	
Coal	KSPC00MN	KSPC00SN	KSPC00RN2

Safety: Flame Supervision Device & Oxygen Depletion Sensor Air vent required: Not normally









Pebble option\* Chamfered trim and Bauhaus fret



Hearth Inset – Open Fronted



## Kalahari Plus

The Kalahari Plus high efficiency gas fire boasts an impressive 68.3% energy efficiency and can be installed in to almost any chimney or flue, including Pre-cast when fitted with a 3" rebated fire surround. This open-fronted gas fire features a highly realistic coal fuel effect and is available as a manual, slide or

remote controlled fire. Comes with Coal fuel effect as standard. The Kinder Kalahari can be styled with most trims, frets and fascias in our wide range of gas fire accessories on pages 38 to 41.

\*Optional Pebble fuel effect may be purchased separately.

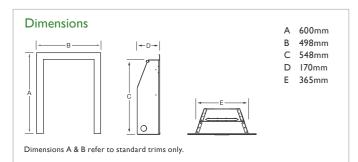
#### Specifications

Description: Mid depth inset gas fire Type of Heat: Radiant & Convected

Useful energy efficiency		68.3%
Energy efficiency class		F
Fuel type		Natural gas
Direct heat output		4.2kW
Fuel effect	Control type	Model Number
	Manual	KKPC00MN
Coal	Slide	KKPC00SN
	Remote	KKPC00RN2
Useful energy efficiency		67%
Energy efficiency class		F
Fuel type		LPG
Direct heat output		4.2kW
Fuel effect	Control type	Model Number
Coal	Slide	KKPC00SP

Safety: Flame Supervision Device & Oxygen Depletion Sensor

Air vent required: Not normally









Hearth Inset – Open Fronted



## **Camber Plus**

The Camber Plus is certainly a contemporary classic with a wonderfully sleek design that will never go out of fashion.

This open-fronted gas fire provides an incredible 4.2kW heat output with an energy efficiency of 68.3%. The Camber Plus is available in both manual and remote control versions and has a black back panel with

a beautifully realistic Coal fuel bed. See our range of Satin Silver or Satin Champagne Camber one-piece fascia options. Page 40.

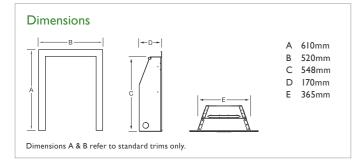
\*Optional Pebble fuel effect may be purchased separately.

#### Specifications

Description: Mid depth inset gas fire Type of Heat: Radiant & Convected

Useful energy efficiency		68.3%
Energy efficiency class		F
Fuel type		Natural gas
Direct heat output		4.2kW
Fuel effect	Control type	Model Number
C	Manual	KKPC00MN
Coal	Fully Remote	KKPC00RN2

Safety: Flame Supervision Device & Oxygen Depletion Sensor Air vent required: Not normally









Pebble option\*



Hearth Inset – Open Fronted



## **Oasis Plus**

The Oasis Plus is the first full depth open-fronted high efficiency gas fire from Kinder. You can now achieve the look of a real open Coal fire, combined with the convenience of gas fuel, at an incredible 66.7% energy efficiency.

This stunning fire features an extra wide coal fuel effect bed, a beautiful flame picture and offers an incredible 4.2kW heat output.

Suitable for installation into standard brick chimneys and pre-fabricated flues, the Oasis Plus comes in a choice of manual, slide or remote control.

Create your own style with a choice of trim and fret combination or one-piece fascia option. View the Kinder accessories range on pages 38 to 41.

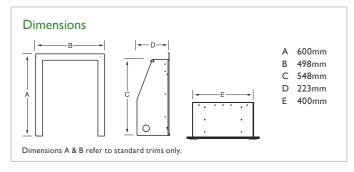
#### Specifications

Description: Full depth inset gas fire Type of Heat: Radiant & Convected

Useful energy efficiency		66.7%
Energy efficiency class		F
Fuel type		Natural gas
Direct heat output		4.1kW
Fuel effect	Control type	Model Number
	Manual	KOPC00MN
Coal	Slide	KOPC00SN
	Remote	KOPC00RN2
lineful an anna affinian an		(/ 2%)

Useful energy efficiency	66.2%	
Energy efficiency class		F
Fuel type		LPG
Direct heat output		4.2kW
Fuel effect	Control type	Model Number
Coal	Slide	KOPC00SP

Safety: Flame Supervision Device & Oxygen Depletion Sensor Air vent required: Not normally







Hearth Inset – Open Fronted



## Oasis

The Oasis successfully marries classic looks with state-of-the-art performance and is currently one of the warmest open-fronted convector fires with a heat output of up to 3.7kW.

The full depth fuel bed and highly realistic coal effect provides a mesmerising flame picture with a cosy glow ensuring an attractive centrepiece in any room.

Create your own style with a choice of trim and fret combination or one-piece fascia option. View the Kinder accessories range on pages 38 to 41.

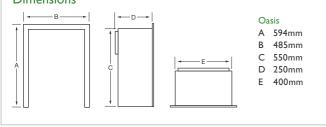
#### Specifications

Description: Full depth inset gas fire Type of Heat: Radiant

Useful energy efficiency	60.0%	
Energy efficiency class		F
Fuel type		Natural gas
Direct heat output		3.7kW
Fuel effect	Control type	Model Number
Coal	Manual	KICC00MN
	Slide	KICC00SN

Safety: Flame Supervision Device & Oxygen Depletion Sensor Air vent required: Not normally

## Dimensions









## highefficiency Balanced Flue

Hearth Inset – Glass Fronted



## Dakota BF

The Dakota's stylish glass front is instantly eye-catching and helps ensure incredible efficiency.

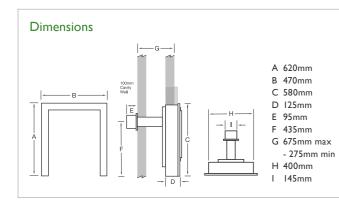
As the Dakota is designed exclusively as a balanced flue model, home owners without a chimney can still enjoy the benefits of having a Kinder gas fire. Comes with the option of a brass, chrome or black trim which can be teamed with any fret from our extensive range on page 39.

#### Specifications

Description: Slimline depth inset gas fire Type of Heat: Radiant & Convected

Useful energy efficiency		80% E
Energy efficiency class		
Fuel type		Natural gas
Direct heat output		2.7kW
Fuel effect	Control type	Model Number
Coal	Manual	KF70

Safety: Flame Supervision Device Air vent required: Not normally







Black finish with Vegas fret in black



Satin Silver finish with Vegas fret in Antique Chrome



### highefficiency Balanced Flue

Hearth Inset – Glass Fronted



## **Revolution BF**

Designed to fit into a standard cavity wall with a 3" rebated surround the Revolution Balanced Flue gas fire boasts an energy efficiency of up to 93.5% and features a choice of a full depth Coal or Log fuel effect.

The Revolution is available in manual, remote or with a fully automatic Easy Flame control option with discreet, easy access buttons which ignite the fire and allow you to adjust the heat and flame height to suit your needs.

Create your own style with a choice of trim and fret combination or one-piece fascia option. View the Kinder accessories range on pages 38 to 41.


#### Specifications

Description: Full depth inset gas fire Type of Heat: Radiant & Convected

Useful energy efficiency	93.5%		
Energy efficiency class		В	
Fuel type		Natural gas	
Direct heat output		Coal 3.6kW Logs 3.9kW	
E 1 17	0		
Fuel effect	Control type	Model Number	
Coal/Logs	Manual	KBFC00MN2/KBFL00MN	
Coal	EFC		
Coal/Logs	Remote	KBFC00RN3/KBFL00RN	
· · · · · · · · · · · · · · · · · · ·			
Useful energy efficiency		93.5%	

Oserul energy enterency	3.3/0	
Energy efficiency class		В
Fuel type		LPG
Direct heat output		4.0kW
Fuel effect	Control type	Model Number
Coal	Manual	KBFC00MP2

Safety: Flame Supervision Device & Oxygen Depletion Sensor Air vent required: Not normally





\*Log fuel effect not available on LPG model



Log fuel effect option with Emabrace fascia



## standardfires Conventional Flue

Hearth Inset – Open Fronted



## Nevada

With its ultra slim design, the Nevada will fit beautifully into almost any fireplace.

With the natural ambient glow of real-effect Coals and flames, it will suit your lifestyle and your home perfectly.

Create your own style with a choice of trim and fret combination or one-piece fascia option. View the Kinder accessories range on pages 38 to 41.

\*Optional Pebble fuel effect may be purchased separately.

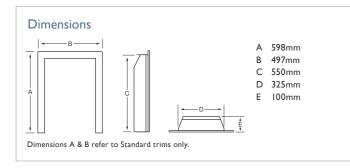
#### Specifications

Description: Slimline depth inset gas fire Type of Heat: Radiant

Useful energy eff	iciency	53.1%
Energy efficiency cl	ass	F
Fuel type		Natural gas
Direct heat output		3.1kW
Fuel effect	Control type	Model Number
Coal	Manual	KNVC00MN
	Slide	KNVC00SN

Safety: Flame Supervision Device & Oxygen Depletion Sensor

Air vent required: Not normally









### standard fires Conventional Flue

Hearth Inset – Open Fronted

## Kalahari & Black Magic

The Kalahari instantly brings a room to life. This market leading radiant offers the appearance of a real open fire and incorporates a full-depth ceramic Coal fuel effect for beautifully realistic flames and an inviting charm.

Designed to fit snugly into a pre-cast flue with a 3" rebated fire surround, this fire exudes a welcoming heat output of up to 3.3kW. The Kalahari is available in a choice of manual, slide or remote control.

Create your own style with a choice of trim and fret combination or one-piece fascia option. View the Kinder accessories range on pages 38 to 41.

The Black Magic features a contemporary fascia which is made from high quality extruded aluminium and comes in a beautiful black textured paint finish.

\*Optional Pebble fuel effect may be purchased separately.

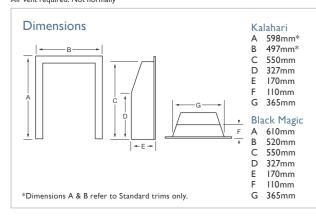
\*\*Black Magic manual control only

#### Specifications

Description: Mid depth inset gas fire Type of Heat: Radiant

Fuel type		Natural gas	
Direct heat output		2.7kW	
Fuel effect	Control type	Model Number	
Coal	Manual	Black Magic - KRDC00MN630	
	Manual	Kalahari - KRDC00MN	
	Slide	Kalahari - KRDC00SN	
	Remote	Kalahari - KRDC00RN2	

This product is not suitable for primary heating purposes Safety: Flame Supervision Device & Oxygen Depletion Sensor Air vent required: Not normally





\* Slide control Kalahari model only





Pebble option\* Embrace fascia



Black Magic Coal Black textured fascia\*\*



## standard fires Conventional Flue

Hearth Inset – Open Fronted

## Camber

The Camber is sure to impress with its modern clean design styling and precision manufactured aluminium fascia. This stunning gas fire has a deep Coal fuel bed, providing natural flame aesthetics that quickly ensures your room gets to a warm and comfortable temperature.

The Camber features plain black interior panels. See our range of Satin Silver or Satin Champagne Camber one-piece fascia options. Page 40.

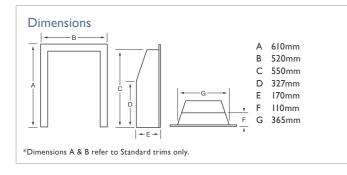
\*Optional Pebble fuel effect may be purchased separately.

#### Specifications

Description: Mid depth inset gas fire Type of Heat: Radiant

Fuel type		Natural gas
Direct heat output		2.7kW
Fuel effect	Control type	Model Number
Coal	Manual	KRDPWIMN
	Remote	KRDPWIRN2

Safety: Flame Supervision Device & Oxygen Depletion Sensor Air vent required: Not normally This product is not suitable for primary heating purposes









**Finishing touches** Beautiful companions for your Kinder gas fire. Choose from our wide range of trims, frets & fascias.

## **Trims**

#### Standard trim

Quality steel trims in a choice of four colours with a plated or painted finish. Suitable for all Kinder hearth inset gas fires excluding Dakota BF.











#### Signature trim

The Signature is a quality steel fabricated trim in a range of metallic and paint finishes. Suitable for all Kinder hearth inset gas fires excluding Dakota BF. Brass & Black finish is unsuitable for Revolution BF model.







Brass & Black

Chrome & Black Satin Silver & Chrome

Black Nickel & Chrome

Black Nickel & Black

#### Profiled trim

The Profiled trim is quality steel fabricated and is available in four colours with a plated or painted finish. Suitable for all Kinder hearth inset gas fires excluding Dakota BF.



#### Ultimo trim

The Ultimo is a cast iron trim with a black painted and optional colour plated finish. Suitable for all Kinder hearth inset gas fires excluding Dakota BF. Unsuitable for Easy Flame Control systems.







Chrome & Black

Black Nickel & Black

#### Chamfered trim

Quality steel fabricated chrome finished. Suitable for all Kinder hearth inset gas fires excluding Dakota BF. Unsuitable for slide control systems.



Chrome





Aviva 16"

Chrome

Bauhaus 18'


Contemporary styled Frets

Frets

Blenheim 16"







Aegis 18"



Satin Silv

Brass



Gold







Black Nickel



Ch

Our extensive range of 16" & 18" frets is suitable for most Kinder hearth mounted gas fires and includes traditional and modern style frets made from solid brass or cast iron with a painted or plated finish.





Antique Chrome









Black











Black Nickel





## Fascias

Steel Fascias

#### Camber and Black Magic

These extremely popular fascias are engineered from high quality aluminium, extruded, anodised and brushed to create a Satin finish available in Silver, or Champagne. The Black Magic is a textured matte black finish with a light metallic speckle. Suitable for all Kinder hearth inset gas fires excluding Dakota BF. Unsuitable for slide control systems.





Camber Brushed Satin Champagne



Black Magic Black textured paint



Camber Brushed Satin Silver

#### Signature

The Signature is a one-piece fabricated steel fascia. Suitable for all Kinder hearth inset gas fires excluding Dakota BF. Brass & Black finish is unsuitable for Revolution BF model.





Chrome & Black



Black Nickel & Chrome



Cast Iron Fascias





Embrace

Chrome & Black



Embrace Gold & Black

Embrace Black Nickel & Black



Arcadia Black & Chrome









Satin Silver & Chrome



Brass & Black

Black Nickel & Black



#### Arcadia and Embrace

The Arcadia and Embrace fascias are one-piece cast iron fascias in a combination of black painted with optional colour plated finish. Suitable for all Kinder hearth inset gas fires excluding Dakota BF. Unsuitable for Easy Flame Control systems.



# Online inspiration & information

Tap into a wealth of knowledge and discover everthing you need to know about purchasing, fitting & servicing your Kinder fire.

Use our intelligent search tools to find your perfect gas fire.
Find your nearest approved Kinder stockist
Download installation and user manuals
Register your guarantee
Watch videos of our stunning fires

, CO1782 339000 1215

www.kindergasfires.co.uk

# Kinder

**FIRES FOR LIFE** 

#### IMPORTANT NOTICE

WARNING BFM Europe Limited is a Gas Safe Registered company. We recommend that all of our fires are installed by Gas Safe Register engineers in accordance with our instructions.

DISCLAIMER Our policy is one of constant development and improvement. We therefore reserve the right to revise designs and specifications of our products without formal notice, patents pending. We always recommend our products be viewed in an approved showroom before purchase. Whilst we have taken every care in the preparation of this brochure it is not intended to replace the installation manual which provides more detailed information.

Photography is for illustration purposes only and although every effort has been made to ensure accurate reproduction of typical installations and flame pictures they may vary according to fire model and flue types.

We accept no liability for any loss or damage arising directly or indirectly from the use of this brochure.

We recommend that all our fires are used in conjunction with central heating and not as a primary source of heat.

In the interests of personal safety a suitable fireguard is recommended when children, the elderly and the infirm are present.

<sup>(</sup>This brochure is copyrighted and must not be reproduced in whole or in any part without prior written permission).



MADE IN BRITAIN



## BFM Europe



Go direct to the Kinder website on your smart phone or tablet device, just scan in this QR code.



BFM Europe Limited, Trentham Lakes, Stoke-on-Trent, Staffordshire ST4 4TJ Telephone: 01782 339000

email: info@bfm-europe.com

